### **Description**

Reconstruction Capital II ("RC2" or the "Fund") is a closed-ended, absolute return driven investment fund, incorporated in the Cayman Islands. The fund invests in Private Equity & Listed Securities in South-East Europe. RC2 was admitted to the AIM market of the London Stock Exchange in December 2005 raising €24m initially, with two follow-on offerings in May-06 and Dec-07 raising a further €40m and €71m net of expenses respectively. New Europe Capital Ltd (London) is the investment manager to RC2. New Europe Capital SRL (Bucharest) and New Europe Capital DOO (Belgrade) are the investment advisers to RC2.

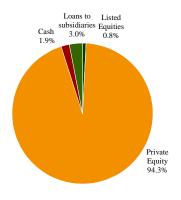


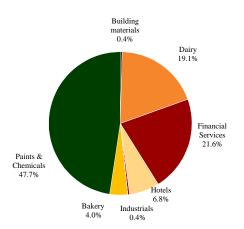
Statistics	RC2 NAV returns							Share price / NAV per share (€)		
NAV per share (θ)	0.3529		2 0 10	2011	2 0 12	2 0 13	2 0 14	€1.20 ——NAV ——Price		
Share price (θ	0.1175	Jan	1.36%	-0.54%	0.12%	-3 1.58%	-0.65%	€1.10 per share per share		
otal NAV (€m)	3 5.3	Feb	0.03%	0.24%	-9.69%	-0.51%	-0.34%	€1.00		
Λk Cap (€m)	11.8	Mar	2.07%	2.48%	-0.50%	-0.62%	2.94%	<b>40</b> .90		
of shares (m)	100.0	Apr	15.60%	0.70%	-0.66%	0.29%	2.73%	€0.80		
NAV return since inception	-63.11%	May	-5.42%	0.55%	-4.98%	-33.53%	2.70%	(0.70		
2-month NAV CAGR	-10.92%	Jun	-1.57%	0.25%	-1.47%	-0.85%		€0.60		
JAV annualized Return*	-11.17%	Jul	0.53%	0.13%	-0.73%	-0.28%		€0.50		
AV annualized Volatility*	20.55%	Aug	0.07%	-1.10%	0.61%	1.27%		€0.40		
Best month (NAV)	15.60%	Sep	-0.62%	-1.25%	0.01%	-0.69%		€0.30		
Vorst month (NAV)	-33.53%	Oct	0.96%	2.63%	-0.82%	-0.72%		€0.20		
f of months up (NAV)	51	Nov	-1.15%	-0.25%	-0.36%	0.43%		€0.10		
of months down (NAV)	50	Dec	-0.06%	-0.49%	0.29%	-16.44%		han/10 00000  Aprilo 10 00000  Oct/10 10 00000  Aprilo 11 000000  Aprilo 11 000000  Aprilo 12 000000  Aprilo 13 000000  Aprilo 13 000000  Aprilo 14 000000  Aprilo 15 000000  Aprilo 15 000000000  Aprilo 15 0000000  Aprilo 15 00000000000000000000000000000000000		
since inception		YTD	11.07%	3.32%	-17.17%	-62.64%	7.52%	Jan/10  App/11  App/11		

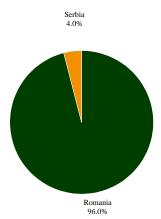
## Portfolio Structure by Asset Class

## **Equity Portfolio Structure by Sector**

# Portfolio Structure by Geography







#### Commentary

In May, RC2 exchanged half its shareholder loan to Klas (the bakery division of East Point Holdings Ltd) amounting to €1.3m for a 41% direct shareholding in the company. Consequently, RC2's direct shareholding in Klas has increased from 11% to 52%. Pursuant to a similar transaction, DCMEF Holdings Ltd, part of the private equity division of the Franklin Templeton investment group and RC2's coinvestor in East Point Holdings Ltd, has increased its shareholding in Klas from 6.5% to 30.5%. Pursuant to these transactions, East Point Holdings Ltd is no longer a shareholder of Klas. The balance of Klas shares is owned by DEG, a German overseas development finance institution.

Whilst there has been no significant improvement in the financial or operating performance of East Point Holdings Ltd since this investment was written down to zero in RC2's net asset value computation, RC2's Investment Manager and its Serbian Investment Adviser are continuing to work on this investment and will update RC2's shareholders if there are any significant developments.



New Europe Capital Ltd 33 Marloes Road London W8 6LG Tel +44 20 7244 0088 london@neweuropecapital.com

## Investment Adviser Romania & Bulgaria

New Europe Capital SRL Str. Tudor Arghezi nr.21, et.6 Bucuresti - Sector 2 Tel +40 21 316 7680 bucharest@neweuropecapital.com

#### **Investment Adviser Serbia**

New Europe Capital DOO Francuska 12 11000 Beograd Tel +381 11 715 1982 belgrade@neweuropecapital.com